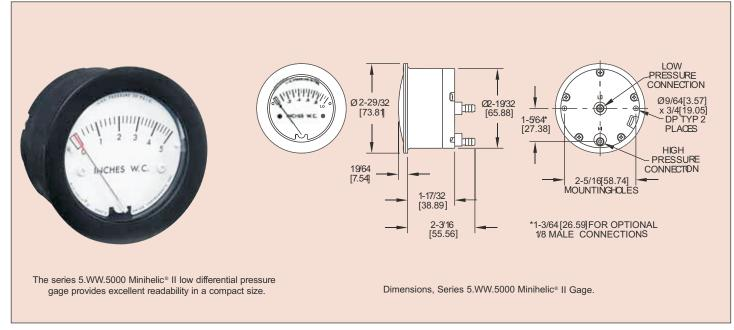
Linha Diferencial

Minihelic® II Differential Pressure Gages Combining High Accuracy, Compactness, Dependability, and Low Cost

Série

5.WW.5000

Manômetro Diferencial



Combining clean design, small size and low cost with enough accuracy for all but the most demanding applications our Minihelico II gage offers the latest in design features for a dial type differential pressure gage. It is our most compact gage but is easy to read and can safely operate at total pressures up to 30 psig. The Minihelic $_{\odot}$ II is designed for panel mounting in a single 2 s/s" diameter hole. Standard pressure connections are barbed fittings for 3/16" I.D. tubing; optional 1/8" male NPT connections are also available. Over-pressure protection is built into the Minihelic II_® gage by means of a blow-out membrane molded in conjunction with the diaphragm. Accidental over-ranging up to the rated total pressure will not damage the gage. With removable lens and rear housing, the gage may be easily serviced at minimum cost. With the housing molded from mineral and glass filled nylon and the lens molded from polycarbonate, the gage will withstand rough use and exposure as well as high total pressure. The 5% accuracy and low cost of the Minihelic® II gage make it well-suited for a wide variety of OEM and user applications. OEM applications include cabinet air purging, medical respiratory therapy equipment, air samplers, laminar flow hoods, and electronic air cooling systems. As an air filter gage, the Minihelico II gage finds many end use applications on large stationary engines, compressors, ventilators, and air handling units.

The Minihelic® II gage is suitable for many of the same applications as the Magnehelic® gage where the greater accuracy, sensitivity, and higher and lower differential pressure ranges of the Magnehelic® gage are not required.

SPECIFICATIONS

Service: Air and compatible gases. Wetted Materials: Consult factory.

Housing: Glass filled nylon; polycarbonate lens. Accuracy: ±5% of full scale at 70°F (21.1°C).

Pressure Limits: 30 psig (2.067 bar) continuous to either pressure connection.

Temperature Limits: 20 to 120°F (-6.67 to 48.9°C). Size: 2-1/16" (52.39 mm) diameter dial face.

Mounting Orientation: Diaphragm in vertical position.

Consult factory for

other position orientations.


Process Connections: Barbed, for 3/16" I.D. tubing


(standard); 1/8" male NPT (optional).

Weight: 6 oz (170.1g).

CAUTION: FOR USE ONLY WITH AIR OR COMPATIBLE GASES.

PRESSURE CONNECTIONS





A- The standard Minihelico II gage is supplied with two barbed pressure taps molded into the rear housing of the gage. These connections allow easy, fast connection to the gage using 3/16" I.D. rubber or plastic

B- For applications in systems having higher total operating pressures, optional male 1/81 NPT pressure connections can be supplied. Note the oblong over-pressure vent hole on the back of the gage at the right of the connections. This vent is sealed by a membrane molded in conjunction with the diaphragm and will blow out at approximately



PRESSÃO

Simplicity of Design Ensures Reliable Operation

Housing is molded from strong mineral and glass filled nylon.

Pointer stops of molded rubber prevent pointer over-travel without damage.

Full view lensis removable and molded of tough polycarbonate.

Aluminum scale litho-printed black on white, enhances readability.

Red tipped aluminum pointer, rigidly mounted to helix is easy to see.

Wishbone assembly provides mounting for helix, helix bearings, and pointer shaft.

Jewel bearings provide virtually friction-free helix motion.

Helix is free to rotate in jewel bearings. It aligns with magnetic field of magnet to transmit pressure indications to pointer.

Zero adjustment screw, located behind the removable lens, eliminates tampering.

Range spring calibration clamp fixes live length of spring for proper gage calibration and is factory set and sealed.

Silicone rubber diaphragm allows accurate response to a broad range of temperatures and at extremely low pressure. Incorporates blow out area for overpressure protection.

Diaphragm support plates of lightweight aluminum on each side of the diaphragm minimize position or attitude sensitivity and help define pressure area.

Flat leaf range springreacts to pressure on the diaphragm. Live length is adjustable for calibration. Small amplitude of motion minimizes inaccuracies and assures long life.


Low pressure tapconnects to rear chamber.

Coil spring linkprovides a resilient connection between the diaphragm and the range spring.

Ceramic magnet mounted on a molded bracket at the end of the range spring rotates the helix without direct mechanical linkage.

High pressure tapconnects with the front chamber through passageway in the plastic case and a sealing ring molded into the edge of the diaphragm.

PANEL MOUNTING



Mounting hardware is supplied with the Minihelice II gage for panel mounting through a single hole, 2-5/8" (67 mm) in diameter. Panel thickness up to 1/2" (13 mm) can be accommodated with the hardware supplied. If necessary, surface mounting of the gage can be accomplished by means of two 4-40 screws into the tapped mounting bracket stud holes in the rear of the gage. Surface mounting requires clearance

holes in the panel for the two pressure taps.

MODELS

Model Number	Range, Inches of Water	Model Number	Range, PSI	Model Number	Range, MM of Water	
5.WW.5000-0 5.WW.5001 5.WW5002	0-1.0 0-2.0	5.WW.5205 5.WW.5210 5.WW.5215	0-5 0-10 0-15	5.WW.5000-25MM 5.WW.5000-50MM 5.WW.5000-100MM	0-25 0-50 0-100	
5.WW.5003 5.WW.5005 5.WW.5010	0-3.0 0-5.0 0-10	*5.WW.5230	0-30	Model Number	Range, Pascals	
5.WW.5020 5.WW.5040 5.WW.5060	0-20 0-40 0-60			5.WW.5000-125Pa 5.WW.5000-250Pa 5.WW.5000-500Pa	0-125 0-250 0-500	
5.WW5100	0-100			Model Number	Range, kPa	
Accessories A-434Portable Kit				5.WW.5000-1 kPa 5.WW.5000-3 kPa	0-1 0-3	
A-497Surface Mtg. Brkt A-609Air Filter Kit		*THIS RANGE EMPLOYS SPIRALLY WOUND BERYLLIUM COPPER BOURDON TUBE POINTER DRIVE MECHANISM. NOTE: CONSULT FACTORY REGARDING AVAILABILITY OF				
			ADDITIONAL RANGES.			

For optional %" male NPT connections, add suffix -NPT to model numbers listed above. Example: 5.WW.5001-NPT. No extra charge.

